# PREPARATION OF MIXED-LIGAND COMPLEXES OF NICKEL VIA THERMAL DECOMPOSITION

## F. P. Emmenegger

#### INSTITUTE OF INORGANIC CHEMISTRY, UNIVERSITY OF FRIBOURG. 1700 FRIBOURG, SWITZERLAND

If heated to around 270° in argon,  $[Ni(HSal)_2]$  (H<sub>2</sub>Sal = salicylic acid) gives off gaseous H<sub>2</sub>Sal and forms [NiSal], which reacts with monoprotic ligands HL (e.g. 8-hydroxyquinoline) to form mixed-ligand complexes [NiHSalL], or with diprotic ligands H<sub>2</sub>L' (e.g. quadratic acid) to form dinuclear complexes [HSalNiL'NiHSal].

#### Preparations of complexes

#### Preparation of NiSal

Upon addition of an aqueous solution of a nickel salt to an aqueous solution of [NaHSal], the precipitate [Ni(HSal)<sub>2</sub>  $\cdot$  3H<sub>2</sub>O] is formed. After drying in vacuum, thermogravimetric analysis (Fig. 1) reveals its conversion into [NiSal] at around 280°. Portions of around 6 g of [NiSal] were prepared by heating around 10 g of [Ni(HSal)<sub>2</sub>] in a stream of argon for 1 h at 270°

#### Preparation of mononuclear complexes with two different ligands

[NiSal] is a very strong Brönsted base and therefore reacts with ligands containing an acidic proton, HL, to form mixed-ligand complexes [NiHSalL] according to reaction (1), illustrated in Fig. 2:

$$[NiSal] + HL = [NiHSalL]$$
(1)

Complexes of this type have been prepared with the following L: acetylacetonate, anthranilate, dimethylglyoximate and oxyquinolate. An analogous reaction scheme has previously been used for the synthesis of some zinc complexes with two different ligands [1].

#### Preparation of binuclear complexes with two different ligands

Two moles of [NiSal] may react with one mole of the diprotic ligand  $H_2L$ . Since L' can function as a bridging ligand, binuclear complexes will be formed according

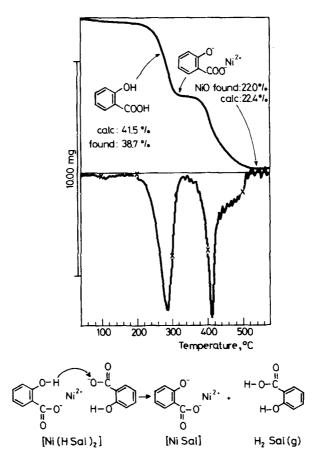


Fig. 1 Thermal decomposition of [Ni(HSal)<sub>2</sub>]

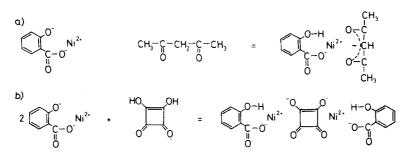


Fig. 2 Typical reactions of [NiSal] a) with a monoprotic acid forming a mononuclear complex, b) with a diprotic acid forming a binuclear complex

J. Thermal Anal. 33, 1988

to reaction (2), illustrated in Fig. 2:

$$2[NiSal] + H_2L' = [HSalNiL'NiHSal]$$
(2)

Binuclear complexes with bridging ligands derived from the following acids  $H_2L'$  were prepared: 3,4-dihydroxy-3-cyclobutene-1,2-dione (= quadratic acid), biimidazole 2 and oxalic acid. In a similar fashion, [HSalZn · chloranilate · ZnHSal] has been prepared [3].

#### Experimental

In general, reactions (1) or (2) take place if a suspension of [NiSal] is refluxed for several hours in toluene containing a stoichiometric amount of dissolved or suspended acidic ligand HL or  $H_2L'$ . A second synthetic method consists in pressing a tablet of intimately mixed powders of [NiSal] and HL or  $H_2L'$ , and annealing it in argon for around one day in a closed tube at the highest possible temperature, where no HL or  $H_2L'$  is lost by volatilization.

### Characterization of the products

It is very difficult to characterize unambiguously these complexes with two different ligands; this is a jigsaw puzzle which may never be complete, but the missing pieces will hopefully not change the picture fundamentally.

A first indication of the formation of the desired complex is its TG curve, which will be different from the one of a mixture of the reactants and also different from the products of the most probable, yet undesired side-reaction (3):

$$2 [NiSal] + 2 HL = [Ni(HSal)_2] + NiL_2$$
(3)

As an example, one may consider Figs 1, 3 and 4, where the thermogravimetric curves of  $[Ni(HSal)_2]$ , [Ni quadratate] and  $[HSalNi \cdot quadratate \cdot NiHSal]$  indicate formation of the latter.

If the complexes are prepared by reacting two solids, either as a toluene suspension or as a pressed tablet, the stoichiometry of the product is not very meaningful information, However, the X-ray powder diagrams of the reactants and the products show whether the mixture has reacted or not. Further, the powder diagrams of the products of the undesired reaction (3) are easily measured, and therefore the occurrence of reaction (3) car be detected [1]. Instead of the X-ray powder diagrams, or supplementary to them, the IR spectra of the reactants and products may be compared.

Unfortunately, the UV-VIS spectra of the powder samples are poorly resolved

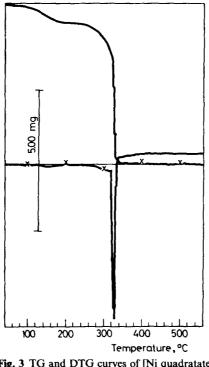


Fig. 3 TG and DTG curves of [Ni quadratate]

noticeable differences and. in spite of (e.g. in the case of  $[Ni(dimethylglyoximate] and [Ni(dimethylglyoximate)_2]), they cannot be$ interpreted in terms of the ligand field shifts of the different coordinating atoms N and O, and they are therefore not very valuable for characterization of the complexes.

In some cases, valuable information can be gained from the solubilities of the reactants or of the products. For instance, if insoluble [NiSal] is refluxed with a toluene solution of 8-hydroxyquinoline, the poorly-soluble mixed-ligand complex [NiHSal oxyquinolate] is formed by taking the hydroxyquinoline out of the solution. This is indicated by the weight increase of the precipitate, and is proven by its elemental analysis: NiC<sub>16</sub>N<sub>11</sub>NO<sub>4</sub> (calculated values in parentheses) C: 56.31% (56.53), H: 3.35% (3.26), N: 4.33% (4.12), NiO: 21.22% (21.97).

On the other hand, acetylacetone and [NiSal] react by forming the appreciably toluene-soluble mixed complex [Ni-HSal acac]. As [NiSal] and [Ni(HSal)<sub>2</sub>] are insoluble in toluene, the mere fact that appreciable quantities of a salicylatecontaining nickel complex are dissolved in toluene is a strong indication of the

J. Thermal Anal. 33, 1988

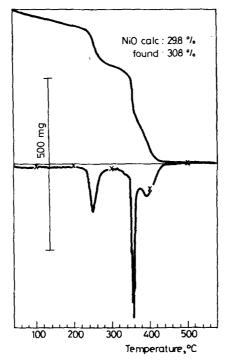


Fig. 4 TG and DTG curves of [HSalNi quadratate NiHSal]

formation of a mixed-ligand complex. The result is supported by elemental and thermogravimetric analyses.

No attempt has been made to investigate the cis-trans isomerism of these complexes.

\* \* \*

The preparative and thermoanalytical part of this work was performed by C. Gribi, D. Noukakis and M. Piccand, who also drew the Figures.

This research was supported by the Swiss National Science Fundation, grant No. 2.053-0.99.

#### References

- F. P. Emmenegger, Thermochimica Acta, 112 3 Poster ESTAC-4, Jena, 1987. (1987) 63.
- 2 S. W. Kaiser, R. B. Saillant, W. M. Butler and R. G. Rasmussen, Inorg. Chem., 15 (1976) 2681, 2688.

1001

### 1002 EMMENEGGER: PREPARATION OF MIXED-LIGAND

Zusammenfassung — Die Komplexverbindung [Ni(HSal)<sub>2</sub>] spaltet beim Erhitzen auf 270 °C in Argon Salicylsäure ab und liefert [NiSal], das mit Monoproton-Liganden HL (z. B. 8-Hydroxychinolin) zu Gemischtliganden-Komplexen [NiHSalL], mit Zweiprotonen-Liganden H<sub>2</sub>L' (z. B. Quadratsäure) dagegen Zweikernkomplexe [HSalNiL'NiHSal] bildet.

Резюме — При нагревании салицилата никеля [Ni(HSal)<sub>2</sub>] в атмосфере аргона до температуры 270°, выделяется газообразная салициловая кислота и образуется комплекс [NiSal], которые реагируют с монопротонированными лигандами HL (напр., 8-оксихинолином) с образованием комплексов со смешанным лигандом [NiHSalL] или с дипротонированными лигандами H<sub>2</sub>L' с образованием двуядерных комплексов [HSalNiL'NiHSal].